
HORIBA Scientific





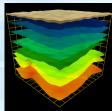
InVizU Cube New Generation of Ultra Compact and Broad Range Spectrometer














For OEM Industrial Applications





horiba.com/oem

InVizU Cube Compact Broad Range Spectrometer

Overview

InVizU Cube (Infrared-Visible-Ultraviolet) is the latest evolution of the ultra compact, high performance spectrometers from the HORIBA Scientific OEM team. This dual system for industrial applications uses a modified miniaturized VS70 optical engine optimized for the UV-VIS spectral range, along with the VS20 optimized for the NIR spectral range. The InVizU Cube is based on high performance aberration-corrected concave holographic gratings fitted with a custom multi-area order-sorting filter to eliminate higher orders.

This platform is specially designed to easily adapt to a large variety of detectors and electronic drivers. The optical design is optimized to minimize stray light and maximize optical performance. The InVizU Cube outperforms current generations of broad range mini-spectrometers thanks to its compact sleek design, high sensitivity, flat spectral response and resolution.

Applications

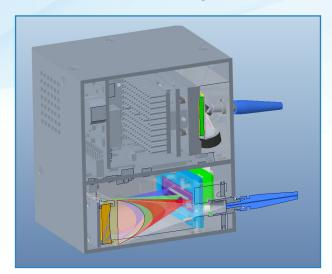
Ideal for industrial applications:

- Fluorescence
- Photoluminescence
- Reflectance
- Emission

Examples:

- Semiconductors
- Food Integrity and Pharma Production
- Life Sciences
- Analytical Chemistry
- Metrology
- Process Monitoring

Optical and Mechanical Layout



InVizU Cube opto-mechanical layout showing an NIR VS20 with a UV-VIS VS70 integrated into a very compact cube design simultaneously covering 200 to 1700 nm

Features

Extended spectral coverage of 200 -1700 nm

Super compact size (100 x 100 x 108 mm) robustness and stability

High SNR CMOS sensor combined with cooled NIR IGA array

Simultaneous acquisition of UV-VIS and NIR spectra

Includes a custom-made bifurcated SMA fiber as a dual input to the spectrometer

Triple USB 2.0
Ethernet and EtherCAT
communication

High throughput and ultra low stray light

General Spectrometer Specifications*

Spectral Coverage	200 - 1700 nm
Spectral Input	Input port: SMA for UV-VIS and custom-end ferrule for NIR (see drawing for details)
Spectral Resolution	< 6 nm
Average Spectral Dispersion	17 nm/mm for UV-VIS and 75 nm/mm for NIR
Focal Length	70 mm for UV-VIS and 20 mm for NIR
F/#	F/4 for UV-VIS and F/2.7 for NIR
Stray Light	± 0.1 nm
Wavelength Accuracy	< 0.4 nm (using multi-area wavelength calibration) for UV-VIS and 5 nm for NIR
Software	LabVIEW acquisition software for initial evaluation (DLLs provided for software integration)

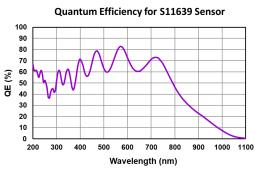
Detector Options and Specifications*

High Speed Linear Front Illuminated CMOS Sensor		TE Cooled Linear InGaAs Detector				
Detector Model	Hamamatsu CMOS linear image sensor S11639 with active pixel structure and global e-shutter	Hamamatsu InGaAs linear image sensor G11508 on a CMOS chip				
Detector Sensor Format	2048 x 1 pixels	512 x 1 pixels (256 x 1 pixels, optional)				
Detector Active Area	28.7 mm x 0.2 mm	12.8 mm x 0.5 mm				
Detector Pixel Size	14 μm x 200 μm	25 μm x 500 μm (60 μm x 500 μm, optional)				
Detector QE	Refer to graphs below	Refer to graphs below				
Full Well Capacity	100,000 e (typical) 80,000 e (minimum)	Low-gain: 175,000,000 e (typical)	High-gain: 17,500,000 e (typical)			
Readout Noise	16 e ⁻ (typical); 20 e ⁻ (maximum)	Low-gain: 16,000 e ⁻ (typical)	High-gain: 1,900 e ⁻ (typical)			
Dynamic Range (FW/RN)	6,250:1 (typical) 75.9 dB (typical)	Low-gain:11,000:1 (typical) 80.8 dB (typical)	High-gain: 9,000:1 (typical) 79.1 dB (typical)			
SNR (SQRT FW)	316	Low-gain: 13,228	High-gain: 4,183			
Dark Current	375 e ⁻ /pixel/s (typical) 500 e ⁻ /pixel/s (maximum) @ 20°C	Within ±250,000 e ⁻ /pixel/s (typical) @ 5° C				
Maximum Spectral Rate	5,000 spectra/s (Single IGA Sensor Mode) 833 spectra/s (Single CMOS Sensor Mode, or Dual Sensor Mode of CMOS+IGA)					
ADC	16-bit					
Thermoelectric Cooling (1-Stage)	Uncooled	0°C @ T(ambient external) ≤ +30°C +5°C @ T(ambient external) ≤ +35°C +10°C @ T(ambient external) up to +40°C				
Non-linearity	<1% (corrected)	<1% (uncorrected, will be smaller after correction)				
Sensor Operating Modes	Single CMOS Sensor (UV – VIS) Single IGA Sensor (NIR) Dual Sensor (CMOS & IGA)					
Exposure Time	20 µs up to 100 sec (limited only by dark current)					
Exposure Time Modes for Dual Sensor Operation	Standard (equal sensor integration time values) and variable (different synchronized sensor integration time values)					
Communication Interface	Multi Communication (MC): USB 2.0 HS, Ethernet (10/100), or EtherCAT (Optional)					
Environmental Conditions	Operating temperature 15°C to 40°C ambient Relative humidity <70% (non-condensing) Storage temperature -25°C to 45°C					
Power Requirements AC/DC Power Supply (provided)	24VDC @ 0.36A typical (3-Pin M8 Connector)					

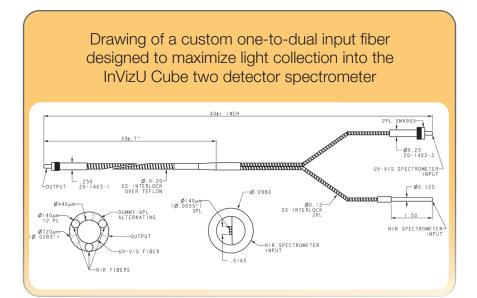
^{*} HORIBA Instruments has a policy of continuous product development, and reserves the right to amend part numbers, descriptions and specifications without prior notice.

Quantum Efficiencies

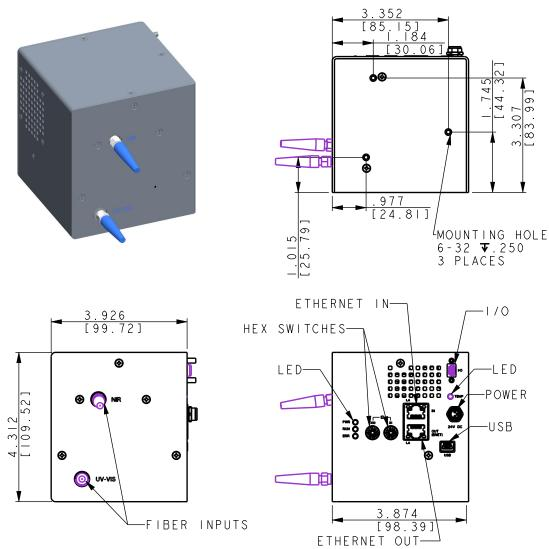
Quantum Efficiency for G11508 Sensor 100 90 80 40 40 30 20 10 800 900 1000 1100 1200 1300 1400 1500 1600 1700 1800 Wavelength (nm)



Custom Fiber Drawing



System Mechanical Drawings



Best Selling Miniature Spectrometers for OEM Industrial Applications

Fiber-coupled USB Spectrometers:



MiniVS20 Spectrometer with Linear UV-VIS CMOS or NIR INGAAS sensor

OEM hand-held spectrometer covering 190 to 1,700 nm for various low stray light applications

- Aberration-corrected concave holographic grating options
- VIS configuration featuring a 1.7" x 1.9" x 2" size combined with full F/2.3 optics for high signal-to-noise
- High throughput, compactness and long term reliability



MiniVS70 VIS Spectrometer with FI CMOS or BI CCD

NEW miniaturized VS70 configuration

- Based on high performance aberration-corrected concave gratings fitted with a custom order-sorting filter to eliminate higher orders
- Low cost combined with high performance and low stray light
- Long term opto-mechanical stability and choice of front-illuminated linear CMOS or back-illuminated CCD sensors



VS70 UV-VIS-NIR Spectrometer with uncooled / TE-cooled CCD

Most popular, compact versatile VS70 OEM Spectrometer and OES configurations

- Based on high performance aberration-corrected concave gratings with full F/2.3 aperture
- SINGLE or DUAL fiber channel versions available
- Affordable high throughput, robust and stable
- Electronics drivers ranging from USB 2 to Ethernet and EtherCAT

CiCi-Raman-NIR with scientific camera optimized for 785 nm



Most compact OEM Raman spectrometer with aberration-corrected holographic grating

- Covers 150-3,300 cm⁻¹
- High efficiency and low stray light
- Available in F/2.3 and in compact F/5 configurations
- -50° C deep-cooled scientific CCD camera with minimized etaloning and high NIR QE

PoliSpectra® Quad Spectrometer for simultaneous acquisition of 4 VIS spectra



CCD spectrometer for simultaneous acquisition from 4 fiber inputs (470-730 nm)

- High-speed electronics (as fast as <1.5 msec readout time for 4 spectra)
- QUAD-channel high throughput system (f/2.3) and ultra-low stray light
- Industrial low light applications from low light fluorescence to reflectance

PoliSpectra® M116 8-32 channel MultiTrack UV-VIS-NIR CMOS spectrometer



Fiber-coupled multi-spectra system with 8 to 32 channel simultaneous measurements

- Concentric optical design with UV extended spectral range provides minimized crosstalk
- High throughput USB 3 system featuring a fast 2D scientific BI CMOS running at 94 to 188 frames per second, acquiring 8, 16 or 32 simultaneous spectra (2048 pixels per spectrum)

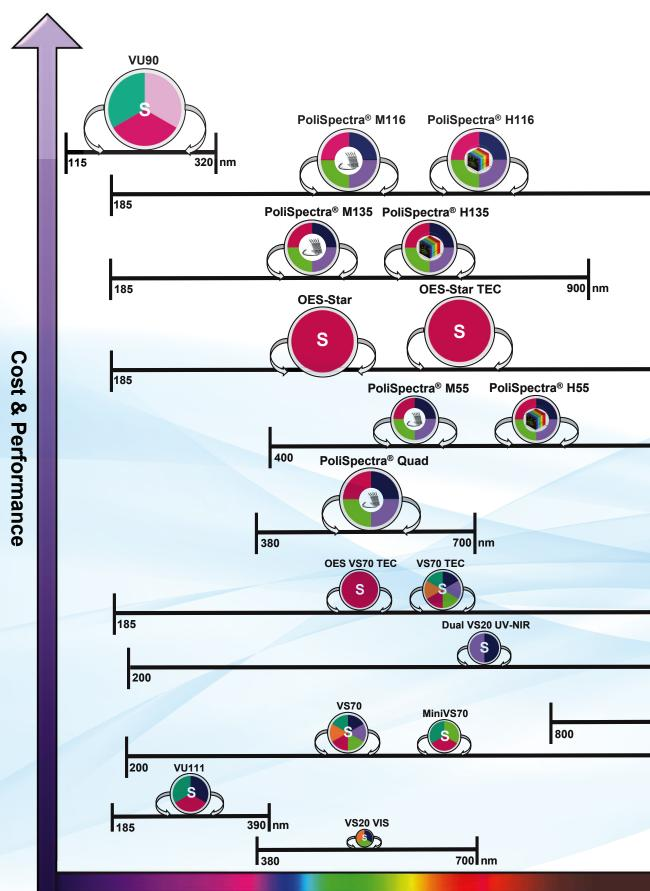
PoliSpectra® H116 Imaging Spectrometer for hyperspectral work from UV to NIR



Ultra-high performance rugged spectrometer for hyperspectral imaging with a 2D sCMOS Camera

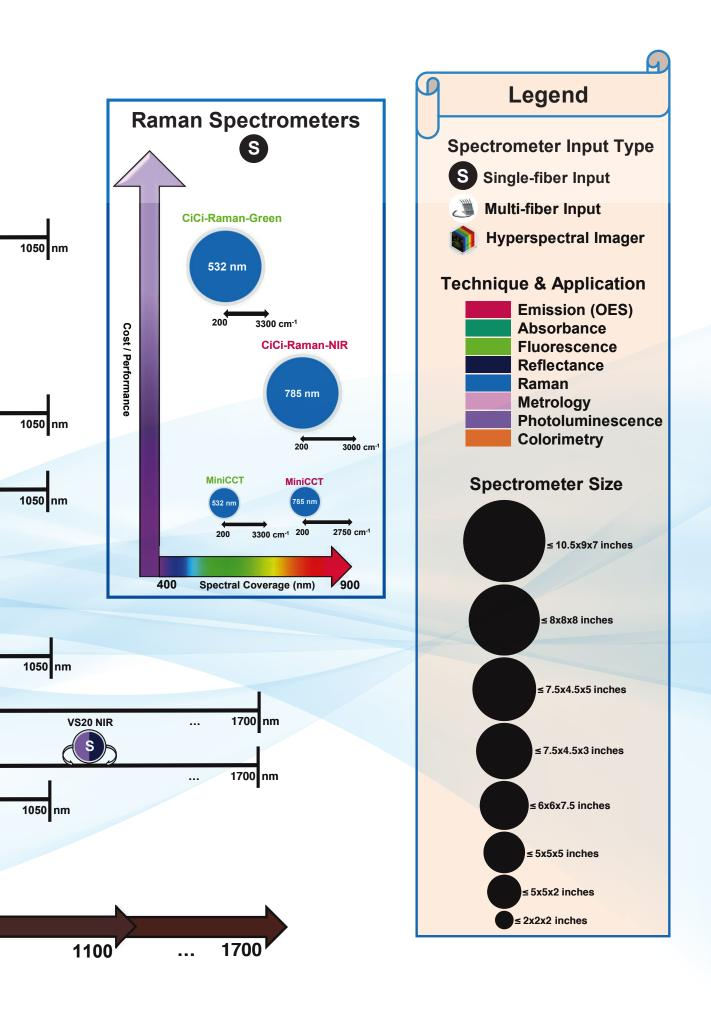
- For line-image scanning, in a push-broom hyperspectral configuration
- High throughput, USB 3 system featuring a fast 2D scientific BI CMOS with rolling shutter, running at 94 (HDR) to 188 (Standard Mode) frames per second (2048 pixels per spectrum)

OEM Spectrometer Selection Guide



100

Spectral Coverage (nm)



OEM Philosophy and Mission

3 Centers of Excellence Dedicated to OEM Spectroscopy and Camera Solutions in US, EU, and Asia

Our mission is to provide a complete development and manufacturing experience, from optical simulations to opto-mechanical design and prototyping of spectroscopic and camera systems extending to, and including, electronics, firmware, software design and first articles.

Our products provide superior performance, reliability and stability, combined with robust cost reduction. Capable of flexible high volume production capacity in quantities of hundreds to thousands per year, we offer full confidentiality providing "Black Boxes" or private labelling, using your logo or graphics.

Unmatched customer service is provided by our exceptionally experienced workforce featuring on-time delivery and flexibility, allowing scheduling modifications.

Adhering to Copy Exactly! (CE!) processes, our fully trained staff from engineering to manufacturing form a dedicated OEM engineering force that supports you over the lifetime of the product.

Scientific Segment - OEM Products and Capabilities:

- Custom master optical diffraction gratings
- Diffraction grating replicas (concave, convex and flat)
- Spectrometers, optical assemblies with pre-aligned sensors (CCD, PDA, CMOS, InGaAs) using either customers' or HORIBA's OEM electronics
- OES spectrometers
- · Spectroscopy systems or modular engines, such as mini fluorometers and mini Raman systems
- Single and double scanning monochromators
- Imaging spectrographs and spectrometers with CCD or CMOS cameras
- Multispectra spectrometers with multiple fiber inputs / MultiTrack spectroscopy
- Hyperspectral system with HORIBA or customer provided camera (Push-broom configurations)
- Cameras: Spectroscopic deep-cooled scientific cameras (1D and 2D CCD & InGaAs FI and BI)
- OEM electronics for optosensors ranging from PD and PDA to CCD and CMOS sensors
- Imaging cameras: Uncooled and cooled with FI and BI high-end scientific CMOS
- VUV/FUV spectrometers and CCD vacuum and N2-purged cameras

Scientific Deep Cooled CCD, InGaAs and CMOS Cameras



	USA & Canada	Japan	Europe & Asia
Contact us in one of our centers of excellence	OEM.US@horiba.com	OEM.JAPAN@horiba.com	OEMSALES.JYFR@horiba.com
of excellence	+1 732 494 8660 Ext. 7733	+81 (75) 313 8121	+33 (0) 1 69 74 72 00



horiba.com/InVizUcube