
# Pulseo®

# HIGH POWER Q-SWITCHED LASERS

# The Pulseo Advantage

- Short pulse width for higher peak power
- Industry leading diode life
- Lower cost of ownership
- High uptime and field serviceable design
- Excellent near and far field pointing stability
- Excellent pulse-to-pulse stability
- Active Laser Purification System<sup>™</sup> for longer life
- Compact and user friendly



The Pulseo<sup>®</sup> family of high power Q-switched lasers is designed for micromachining applications in a 24/7 manufacturing environment. Pulseo lasers lead the industry in product reliability and system uptime, and have the lowest cost of ownership.

The Pulseo is smaller than comparable products, ensuring simple integration into any machine tool. With its intuitive GUI, comprehensive data log, automated command set, and superior design, the Pulseo Q-switched DPSS laser is nearly maintenance free, requiring little human intervention to keep constant power, beam quality, and throughput.

### **Outstanding Performance**

Pulseo lasers also lead the industry in performance. With their shorter pulse widths, Pulseo lasers have higher peak powers resulting in cleaner scribing, and less thermal damage to your parts. And, exceptional near and far field beam pointing stability, coupled with superior pulse-to-pulse stability translate to better processing accuracy, more consistent results, and higher yields.

The integrated E-Pulse<sup>™</sup> feature allows users to tailor the overall pulse energy to the specific job on hand. To ensure consistent machining quality and dependability over the lifetime of the laser, we've also integrated an automatic crystal shifter which keeps the output power constant.

## **High Reliability**

Pulseo lasers have a number of unique design features that significantly increase the both laser life and uptime. Our diodes typically last twice the industry average. The Pulseo laser is designed for field service, should it be necessary, resulting in improved tool uptime. Known wear components (such as diodes, fibers, output window, and shutter) are easy to change in the field without costly tool realignment. This lowers service inventory holding costs while shortening Mean Time to Repair (MTTR).

Our proprietary optical alignment system (EternAlign<sup>™</sup>) and rugged I-beam laser housing virtually eliminate alignment failures that can occur with vibration and shock during shipping. The sealed laser resonator and unique filtration system (ALPS) significantly extends the life of the laser by keeping the air inside the laser clean, dry, and free of volatile organic compounds.

And finally, the Pulseo lasers' automatic data logging software monitors all key laser performance parameters over the life of the laser, providing a powerful service feature and product reliability tool.



# Pulseo®



# **Applications**

Pulseo 355

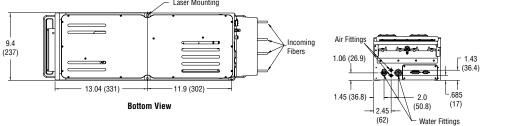
- Via hole drilling
- c-Si solar cell manufacturing
- Flex circuit cutting and drilling
- Flat panel manufacturing
- ITO patterning for touch screen displays
- LED substrate scribing
- Silicon wafer dicing/scribing (including low K)

Pulseo Laser Head Dimensions

### Pulseo 532

- Electronic package singulation (micro-SD, QFN, FBGA, and Direct Chip Attach (DCA) type packages)
- PCB material ablation / PCB structuring
- PCB singulation
- Ceramic scribing
- Silicon wafer marking
- Solar cell edge isolation and thin film patterning

#### - Laser Output 9.45 (240) 4 72 (120) 6.46 (164) 6.19 (157) Φ 4.25 (108) 1.65 (41.9) 25.3 (643.6) 3.2-(82) Front View Side View Laser Mounting

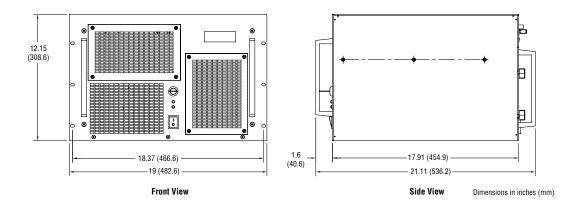


#### Back View Dimensions in inches (mm)

6.01

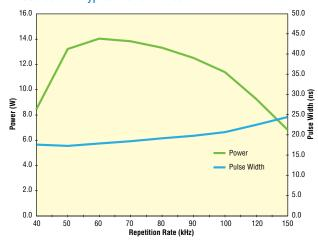
(152.7)

# **Power Supply Dimensions**

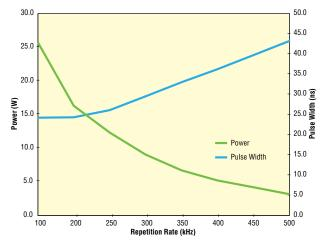


# Pulseo®

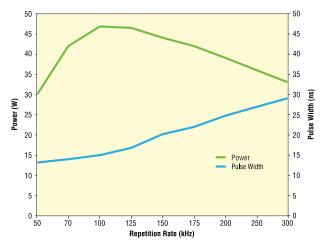
Pulseo 355-10 Typical Performance<sup>1</sup>





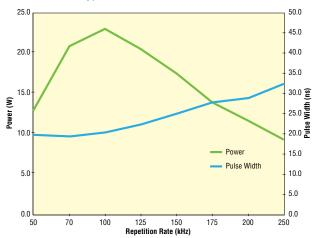






1. Typically measured performance; not a guaranteed or warranted specification.

Pulseo 355-20 Typical Performance<sup>1</sup>





# **Pulseo Specifications**

	Pulseo 532-44	Pulseo 532-34	Pulseo 355-10	Pulseo 355-20	Pulseo 355-Turbo
General Characteristics					
Wavelength	532 nm	532 nm	355 nm	355 nm	355 nm
Peak Power	~14.5 kW	~13.5 kW	~5 kW	~10 kW	~2.3 kW
Average Power	>44 W at 100 kHz	>34 W at 120 kHz	>10 W at 90 kHz	>20 W at 100 kHz	>8 W at 300 kHz
Repetition Rate Range	1 Hz – 250 kHz	0–300 kHz	0–300 kHz	0–300 kHz	0–500 kHz
Pulse Width	<30 ns at 100 kHz	<30 ns at 120 kHz	<23 ns at 90 kHz	<23 ns at 100 kHz	<35 ns at 300 kHz
Beam Characteristics					
Spatial Mode			TEM <sub>00</sub>		
M <sup>2</sup>	<1.3				
Polarization	100:1, horizontal	100:1, horizontal	100:1, vertical	100:1, vertical	100:1, vertical
Beam Diameter, at waist	3.6 mm ±10%	3.6 mm ±10%	1.75 mm ±10%	3.6 mm ±10%	3.6 mm ±10%
Waist Location, nominal	At output $\pm 25\%$ of Rayleigh range				
Beam Divergence, full angle	<0.35 mrad				
Beam Ellipticity	<15%	<15%	<10%	<10%	<10%
Boresight Tolerance	n/a	n/a	$\pm 1$ mm position at output $\pm 3.5$ mrad angle	±1 mm position at output (positional) ±3.5 mrad (angular)	±1 mm position at outpu (positional) ±3.5 mrad (angular)
Pulse-to-Pulse Stability	<3% rms 1s at 100 kHz	<3% rms 1s at 120 kHz	<4% rms 1 s at 90 kHz	<4% rms 1 s at 100 kHz	<8% rms 1 s at 300 kHz
Power Stability (over 8 hours at constant temperature)	±2% peak-to-peak				
Dperating Conditions					
Warm-up Time	<40 min				
Temperature Range	18–35 °C				
Altitude	0–3,000 m				
Humidity	8–95%, non-condensing (for temperatures up to 35°C)				
Non-operating Conditions					
Temperature Range	0-40 °C	0-40 °C	0–50 °C	0–50 °C	0–50 °C
Altitude	0–12,000 m				
Humidity	8–95%, non-condensing				
Physical Characteristics					
Laser Head Dimensions	9.4 x 6.46 x 25.35 in (240 x 164 x 644 mm)				
Laser Head Weight	60 lbs (27 kg)				
Power Supply Dimensions	19 x 12.15 x 21.11 in (483 x 309 x 536 mm)				
Power Supply Weight	69 lbs (31 kg)				
Fiber Length	5 m or 10 m				
Electrical and Chiller Requirem	ents				
Power Input	100–240 VAC, 50/60 Hz, auto ranging				
Power Consumption	750 W	750 W	400 W	750 W	750 W
Water Temperature (laser inlet)	20°C				
Water Pressure (laser inlet)	30 psi				
Water Flow Rate	3.8 l/min				
Heat Load	300 W (typical), 500 W (max)	300 W (typical), 500 W (max)	170 W (typical), 250 W (max)	300 W (typical), 500 W (max)	300 W (typical), 500 W (max)
Water Temperature Stability			±0.5°C		



www.spectra-physics.com

3635 Peterson Way, Santa Clara, CA 95054, USA PHONE: 1-800-775-5273 1-408-980-4300 FAX: 1-408-980-6921

Belgium +32-(0)0800-11 257 China +86-10-6267-0065 France +33-(0)1-60-91-68-68 Germany / Austria / Switzerland +49-(0)6151-708-0 Japan +81-3-3794-5511

belgium@newport.com info@spectra-physics.com.cn france@newport.com germany@newport.com spectra-physics@splasers.co.jp

Singapore Taiwan United Kingdom

Korea

Netherlands

+82-31-8069-2401 +31-(0)30 6592111 +65-6664-0040 +44-1235-432-710

EMAIL: sales@spectra-physics.com

korea@spectra-physics.com netherlands@newport.com sales.sg@newport.com +886 -(0)2-2508-4977 sales@newport.com.tw uk@newport.com

© 2014 Newport Corporation. All Rights Reserved. Pulseo, Spectra-Physics and the Spectra-Physics logo are registered trademarks of Newport Corporation. EternAlign and E-Pulse are trademarks of Newport Corporation. Spectra-Physics Santa Clara, California, Stahnsdorf, Germany, Rankweil, Austria and Tel Aviv, Israel have all been certified compliant with ISO 9001.