Industrial Vertical Stage

IDL280-Z20





For industrial applications that require a high load capacity vertical axis to carry the work, the IDL280-Z20 is the ideal stage. Based on a customer-proven and modular wedge design, the IDL280-Z20 provides fine MIM, smooth motion for fine positioning and stiff construction for use with high dynamic performance XY systems. The IDL280-Z20 is matched to the IDL280 stages, requiring only a few minutes to bolt the IDL280-Z20 securely onto the IDL280-LM carriage. The IDL280-Z20 is compatible with the XPS controller.

Contact Newport for other travels or sizes.

DESIGN DETAILS

Material	Anodized Aluminum
Bearings	Double row recirculating ball bearings
Drive Mechanism	Precision ball screw 2 mm pitch
Reducer	Belt gear 1÷4 + Wedge 1÷2
Feedback	Screw mounted rotary encoder 5000 cts/rev, index pulse
Limit switches	Optical
Origin	Optical, at center of travel, including mechanical zero signal
Cable	MMCABLE-3 standard 3-meter cable

LOAD CHARACTERISTICS AND STIFFNESS

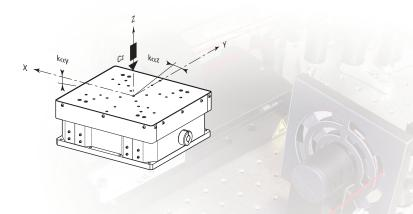
Cz, Normal center load capacity on bearings	500 N
kαy, Compliance in pitch	10 μrad/Nm
kαz, Compliance in yaw	10 μrad/Nm



- 20 mm travel range
- Speed of 5 mm/s
- 500 N load capacity

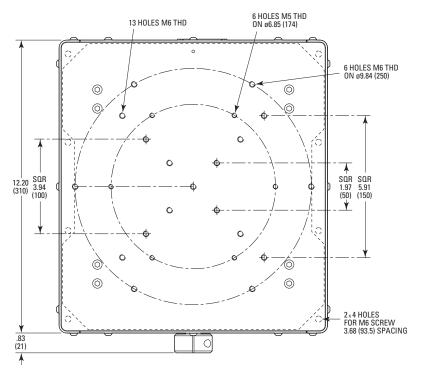
SPECIFICATIONS

Travel Range	20 mm
Minimum Incremental Motion	0.1 μm
Uni-directional Repeatability, Guaranteed	±0.1 μm
Bi-directional Repeatability, Guaranteed	±0.6 μm
Accuracy, Guaranteed	±2 μm (over full travel)
Encoder Resolution	50 nm
Max. Speed	5 mm/s
Pitch, Guaranteed	±50 μrad
Yaw, Guaranteed	±50 μrad
Total mass	32 lb (14.5 kg)

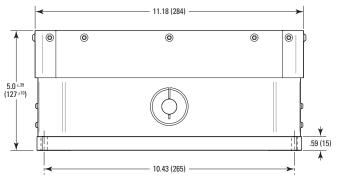




DIMENSIONS







MODEL SHOWN: IDL280-Z20

ORDERING INFORMATION

Model	Description	
IDL280-Z20	Industrial Vertical Stage	



Newport Corporation, Global Headquarters 1791 Deere Avenue, Irvine, CA 92606, USA www.newport.com

PHONE: 1-800-222-6440 1-949-863-3144 FAX: 1-949-253-1680 EMAIL: sales@newport.com
Complete listings for all global office locations are available online at www.newport.com/contact