

Features

- Direct drive continuous rotary
 motion
- Compact design
- Low maintenance and long
 life
- Resolution to 0.05 arcsec
- Home sensor
- Single cable connection
- Oversized cross roller bearing
- Error mapped accuracy option
- ISO 4 cleanroom option

Overview

Primatics PDR160B rotary stage is among the most advanced direct drive tables available. It features a high performance direct drive motor that provides arcsecond repeatability and fast settling times making the PDR160B ideal for semiconductor wafer inspection, high speed laser machining, and precision metrology. The compact design also yields a smaller footprint than comparable worm drives.

Smart Design

The PDR160B incorporates a high pole count brushless servo motor which provides low velocity ripple even at low speeds. The high resolution glass disk optical encoder mounted directly to the rotating platen yields arcsecond resolution. A single electrical cable affixed to the stage simplifies integration and cable management. The oversized cross roller bearing supports the rotating platform, delivering high load capacity, excellent rigidity, and long life. A large center aperture allows a convenient routing of hoses or cables to the attached payload.

Applications

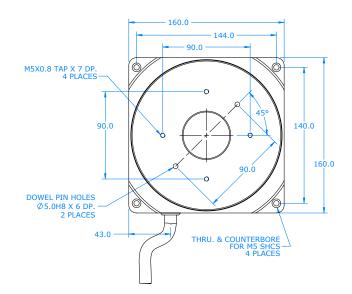
Direct drive technology eliminates the backlash and wear found in mechanical drives such as worm gears. The direct connection of the motor and high resolution encoder provide high servo stiffness and response. These features combine to make the PDR160B an ideal choice for inspection and measuring applications found in many markets. For smaller payloads consider the PDR110B and for larger payloads consider the PDR210.

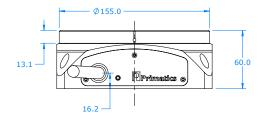


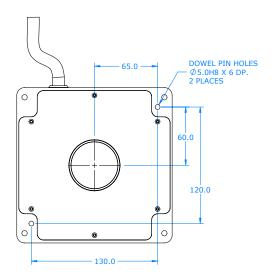


PDR160B

Dimensions









Specifications

Specifications	Notes		PDR	160B	
Travel (deg)		360 Continuous			
Resolution (arcsec)		0.05	0.25	2.0	16
Accuracy (arcsec)		+/-30 +/- 45		+/- 45	
Error Mapped Accuracy (arcsec)	1	+/-5 N/A		N/A	N/A
Max Speed (rpm)	1,2,5	25	75	3	50
Bi-directional Repeatability (arcsec)		+/-0.75	+/-1	+/-3.25	+/-26
Axial Runout (μm)		4			
Radial Runout (µm)			(6	
Continuous Torque (N-m)	2,3		0	.9	
Peak Torque (N-m)	2,4		7	.2	
Axial Load Capacity (kg)			2	20	
Radial Load Capacity (kg)			1	0	
Stage Mass (kg)			3	.8	

Notes: 1 - Resolution and controller dependent; 2 - 100VDC minimum bus voltage; 3 - Assumes maximum 25°C temperature rise; 4 - At 10% duty cycle and 1 second maximum; 5 - 12.5 MHz encoder; All specifications subject to change without notice.

Stage Information	Notes	PDR160B
Tabletop Inertia (kg-m ²)		2.52E-03
Maximum Acceleration, Unloaded (rad/s ²)	1	2500
Typ. Breakaway Torque (N-m)		0.11
Typ. Running Torque (N-m)		0.085
Max Motor Bus Voltage (VDC)		170
Length of Stage Cable (mm)		450
Bearing Life x 10 ^s (Revs)		100
Max Inertial Payload (kg-m ²)		0.1

Notes: 1 - Assumes 100VDC bus. All specifications subject to change without notice.



Motor, Encoder, Home Sensor Data

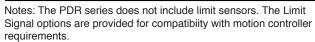
Parameter	Notes	PDR160B	
Motor			
Motor Type		Brushless Servo	
Continuous Torque (N-m)	1	0.9	
Continuous Current (Arms)	1	1.0	
Peak Torque (N-m)	2,3	7.2	
Peak Current (Arms)	2,3	7.9	
Torque Constant (N-m/Arms)		0.9	
Back EMF Constant (V/Krpm)		67.5	
Winding Resistance (ohms)		8.9	
Winding Inductance (mH)		18.2	
Motor Constant (N-m√Watt)		0.21	
Thermal Resistance (°C/W)		1.3	
Poles		12	
Hall Sensor Power		5 to 24VDC, 30mA	
Hall Outputs		Open collector, current sinking, 20mA max	
Encoder			
Encoder Power		5VDC +/- 5%, 180mA	
Output		Square wave differential line driver	
Index		Synchronized pulse, duration equal to one resolution bit	
Home sensor			
Sensor Power		12 to 24VDC, 50mA	
Output		Current sinking, 100mA max	

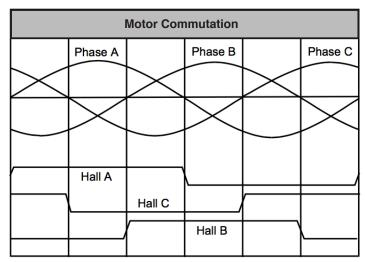
Notes: 1 - Assumes maximum 25°C temperature rise; 2 - Assumes 100VDC bus; 3 - At 10% duty cycle and 1 second maximum; All specifications subject to change without notice



Connector

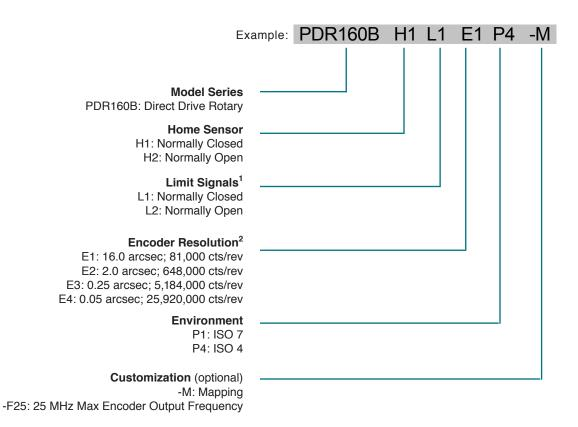
Motor, Encoder and Home			
C	Connector: Canon 1929926-0480		
Size 20, 28 pins			
PIN	Function		
A	Motor Phase A		
В	Motor Phase B		
С	Motor Phase C		
D	Motor Shield		
E	Encoder 5V		
F	Encoder Ch A+		
G	Encoder Ch A-		
Н	Encoder Ch B+		
J	Encoder Ch B-		
К	Encoder Shield		
L	Home Power		
М	Home Return and Signal Common		
N	Home		
Р	Not Used		
R	Not Used		
S	Signal Shield		
Т	Hall V+		
U	Hall V-		
V	Encoder Power Return		
W	Encoder Ch I+		
Х	Encoder CHI I-		
Y	Forward Limit (see Note)		
Z	Reverse Limit (see Note)		
а	Кеу		
b	Hall A		
С	Hall B		
d	Not Used		
е	Hall C		







Model Configuration



Notes: 1) The PDR series does not include limit sensors. The Limit Signal options are provided for compatibility with motion controller requirements. 2) Standard encoder max output frequency is 12.5 MHz. Not all configurations are valid - consult factory for assistance

Accessories

Model	Description	
CABLE-SERVO-STAGE-PIGTAIL	Un-terminated at user end. 12 ft. standard	
CABLE-SERVO-STAGE -DMC40X0-I200	Use with Galil DMC-40x0-I200 with trap servo drives. 12 ft. standard	
CABLE-SERVO-STAGE -DMC40X0-I200-SINE	Use with Galil DMC-40x0-I200 with trap servo drives. 12 ft. standard	
CABLE-SERVO-STAGE-MC4U W/ HALLS	Use with ACS MC4U. 12 ft. standard	
CABLE-SERVO-ACS-CMNT-DIG	Use with ACS MC4U. 12 ft. standard	

